SOUTHBURY COMMUNITY CENTER EXPLORATORY COMMITTEE APRIL 10, 2012



- **I. Welcome and Introductions**
- **II. Overview, Objectives and Agreement of Consensus**
- **III.History**
- **IV.Organizational Chart & Chart of Works**
- v. Process/Tools/Resources
- **VI.Exploratory Committee Timeline**
- **VII.Next Steps (Agreement on meeting schedule)**
- **VIII.Questions and Closing**

WELCOME & INTRODUCTIONS



OVERVIEW

The Southbury Community Center Exploratory Committee has been commissioned to investigate the possible development of a Community Center in Southbury.

The Executive Director of the Greater Waterbury YMCA, Jim O'Rourke, has agreed to facilitate and provide resources to the committee and sub-committees. Three sub-committees have been established – Community Needs Assessment, Collaboration and Community Models, and Feasibility and Capacity. A detailed report will be presented to the Board of Selectmen in January of 2013.

OBJECTIVES

- To provide recommendations to the Board of Selectmen regarding development of a community center.
- Review and assess the current needs of the Southbury Community.
- Investigate other community collaboration models for development of a Community Center.
- Assess the feasibility of funding a community center in Southbury.

AGREEMENT OF CONSENSUS

Definition of Consensus

I have had an opportunity to express my views and/or feelings. I believe that I have been heard and understood. If I were making this decision on my own, I may not go in the direction that this group is going. However, because I have had the opportunity to influence others and truly feel they understand and respect what I think and/or feel, I am willing to actively support this group's decision.

Note: "Actively support" means that, once consensus is reached, everyone will support the decision outside the meeting.

HISTORY

- 1923 A Southbury community center (SCCC).
- 1982 The Parks Commission completed a feasibility study (SCCC).
- 2000 Kingsley Research Report (Southbury, Woodbury, Middlebury, Oxford, & Roxbury) commissioned by the Waterbury YMCA.
- 2001 Southbury Community Center Committee final report completed.
- 2010 -Student survey
- 2012 Community Center Exploratory Committee is established

ORGANIZATIONAL CHART & CHART OF WORKS

Community Center Exploratory Committee

Community Needs Assessment Subcommittee

* Review past needs assessments *Summarize current data

 * Make recommendations for additional data gathering (if required)
 * Identify additional resources

Collaboration & Community Models Subcommittee

* Review other community models

* Make recommendations regarding best practices

* Make recommendations on relevant design based on the work of the CNAS

Feasibility & Capacity Subcommittee

* Review and summarize community philanthropy to date

*Assess feasibility for giving

* Develop a list of (50 to 75) key stakeholders

* Make recommendations and develop a guide of next steps for capacity building and capital development

PROCESS/TOOLS/RESOURCES

PLANNING – A NEEDS BASED APPROACH



PLANNING – A NEEDS BASED APPROACH

- Identify the community needs to be addressed by this capital project to include potential demographics.
- Translate those needs into programs and services that the community center will provide.
- Create a space budget that identifies the correct size and type of space necessary to accommodate programs and services.
- Estimate total project cost and develop a realistic proforma budget.



GOOD DESIGN IS GOOD BUSINESS



COLLABORATIONS

• Woodbridge Branch YMCA, NJ

600 Main Street

Woodbridge, NJ 07095

Phone: (732) 596-4170

Contact: Katie McAdoo, Woodbridge Branch Director

The YMCA at the Woodbridge Community Center is a collaboration between the Township of Woodbridge and the YMCA. The Y operates and manages portions of the Woodbridge Community Center.

• Putnam Regional Community YMCA (Greater Hartford YMCA)

- To date \$8.34M raised
- Construct 40,000-45,000 sq. ft. facility
- Population of Putnam 9000 20 minute drive 90,000

SEER ANALYTICS -WWW.SEERFORYMCAS.COM

Ommunity Studies - Mozilla Firefox File Edit View History Bookmarks Vahoo! Iools Help S Community Studies	
SEER Analytics Base Metrics Survey Reporting Community Studies Fundraising Assistance	Seer Reports Login Join the Webinar Direct Mail/Marketing About us Contact
SEER for YMCAs + Community Studies Community Studies Seer's products and services address a number of key areas within a Y's operations. Our ulimate goal	Base Metrics
is to facilitate the movement's concentration on Healthy Living, Youth Development, and Social Responsibility. Through Seer's geospatial analyses, branch location studies, and custom community research we provide each Association and Branch with the information they need to best serve their communities.	SEER Analytics Image: See Control of Sec Control o
	members, new members, staff and program participants. For more information or to get started, call us today!

Ø

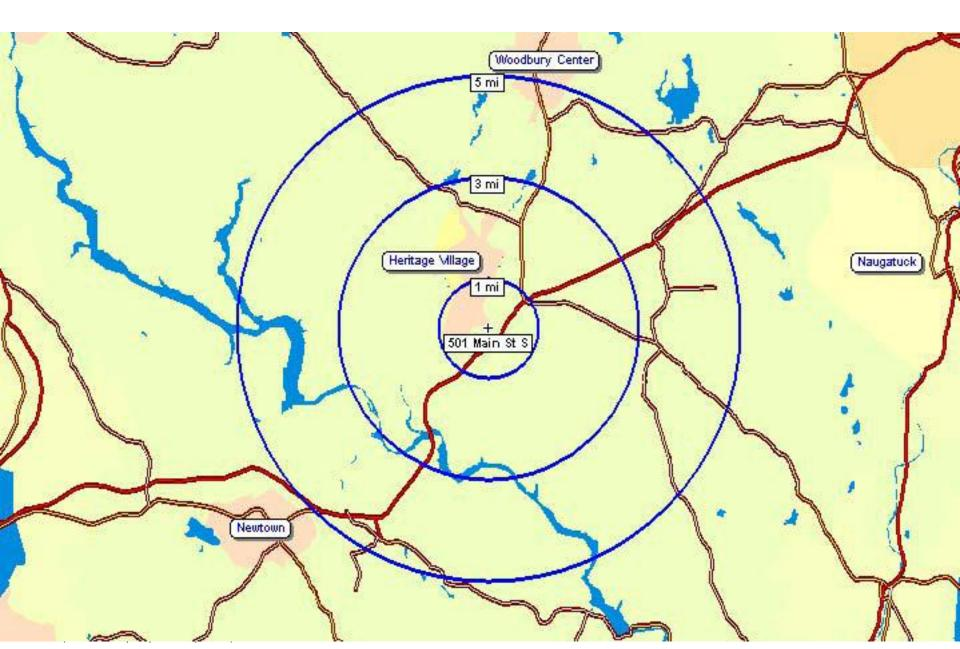
3

WE

EC

 \sim

5 MILE DRIVE



DEMOGRAPHIC PROFILE (ESTIMATED)

- •1 Mile Ring 1,812
- •3 Mile Ring 17,755
- •5 Mile Ring 34,987
- •12 Minute Contour 51,605

YMCAEXCHANGE

BUILDINGS & PROPERTY





Webinars

<u>Recognition & Honors</u>
 username: YMCA password: 96.

Architect Partner Provider Firms

username: YMCA password: 9622

VGBA Resources

Welcome

Thousands of questions may come up while developing a new YMCA or renovating, expanding or managing an existing YMCA facility. This area of YMCAexchange is your first stop devoted to providing you with the resources to answer some of these questions. Additionally, YMCA of the USA's Property Development Specialists are available to work with YMCAs and their building professionals to develop and manage facilities that support program needs, ensure positive member experiences, are economic to build and are efficient and affordable to operate. For more information, call 800-872-9622.

Our Online Assistant will easily get you to the right information ...

You will be prompted for username: YMCA password: 9622 to access.

< LAUNCH THE NEW YMCA PROPERTY DEVELOPMENT HOME PAGE 🕨

HOW CAN WE ASSIST YOU?

Our online assistant will easily get you to the right information.



ONLINE ASSISTANT

username: YMCA password: 9622 Venue Tours

Space Budget & Sample Plans

Online Planning Tools

Sample YMCA Facility Development Timeline

Introduction

oject Steps ^{Tin}	e Line	0 Months	6 Months	12 M	onths	18 Months	24 Mc	onths	30 Months	36 Months	42 Months	ls 4					
STING AND VALIDATION												Facil	ity Deve	lopment	Timeline		
Access YMCA Board & Get Board Commitment	1 2											1is sar	nple facili	ty develop	oment time	aline	
Conduct a Program Needs and Priorities Study	3								Developmer	t Timeline			-	-	-		
				_		-Pro	oject Step	ps	Time Line	0 Months	6 Months	12 Months	18 Months	24 Months	30 Months	36 Months	42 Month
Develop YMCA Program & Member Services Portfolio							and Public		Media 12								
Determine Facility Requiremen (Site & Building)	ts 4						 Prepare a C and Financ Acquire Site 		nalysis 13				_			<u> </u>	
Develop Conceptual Facility Plans (Site & Building)								roject Funding								<u> </u>	
Select a Facility Site							IGN PHASE	-,								+	+
Prepare Initial Project Budget						20	Select & Hi	lire Local Arch	itect 14							1	1
Determine Estimated Capital Campaign Goal	5a					21	Devleop So (Site & Buil	chematic Faci ilding)	ility Plans								
Develop a Pro Forma Operatir Budget	g _{5b}					22		acility Design ent Drawings									
Conduct a Capital Developmen Readiness Assessment	^{it} 6					23		ject Budget									
Conduct a Community and Economic Analysis Survey	7					24	Budget	raft Facility Op	-							\square	
/ELOPMENT PHASE						25	Documents	acility Constru s	iction								
Conduct a Capital Campaign Goal Feasibility Study	8					26		rocure Furnisł Equipment	hings,								
Interview and Hire Fund Raisir Counsel	g 9					CON 27	ISTRUCTION	N PHASE	n							$\overline{+}$	
Launch Initial Campaign Implementation Activities	10					28	Contracts		" 16								
Implement Project Funding Strategy	11					29	* Hold Groun	ndbreaking Ce	eremony 17								
-		_		perhap suppor	s with t	he 30	* Install Furn Equipment	nishings, Fixtu	res &							+	+
							RATIONAL P									+	+
				ready t an arcl	to begin hitect, y	our C	ning the onceptu	a consen Ial Facili	ity Plans	act as a nement ar			+	•	+	+	

project. You can save money by providing these conceptual plans to your design professional and progress

quickly to design development instead of starting

Venue Tours

Space Budget & Sample Plans

PROJECT DEVELOPMENT

PROJECT FUNDRAISING & FINANCING

OPERATIONAL START-UP

PROJECT STEWARDSHIP

PROPERTY DEVELOPMENT HOME

NEWSLETTER - THE PIPELINE

DISCUSSION BOARD

BACK TO YMCA-EXCHANGE





Online Planning Tools

Introduction

YMCA FACILITY DEVELOPMENT



YMCA FACILITY DEVELOPMENT TOOLS

The Property Development department has created the tools to help you understand the scope of the YMCA facility you are planning for your community. If this vour first time visiting this area, we strongly recommen that you complete all 3 tools so you receive a more con ete understanding of the facility development process But, before you can successfully complete all 3 tools, t re are several preparation steps you should have already completed. View the Sample Facility Development Til ne to see where you currently stand in the process.

CONCEPTUAL FACILITY PACKAGE

Use these tools to create your own conceptual facility design package. Invaluable in the initial phases of the capital development process, conceptual facility package combines key planning data and materials, including conceptual floor plans and architectural images, itemized building programs and detailed project cost projections. While incorporating the latest, general YMCA design concepts, each conceptual package is customized to reflect the particular program and member service needs of a specific YMCA.

Moving forward from here, your new Space Budget & Probable Cost Analysis and Conceptual Facility Plans will help you determine your new VMCA development's site and facility space needs and capital campaign goals. And, they will serve as tools in promoting the development initiative, perhaps with the community at large and potential financial supporters.

After the fund raising campaign is complete and you are ready to begin preparing the construction documents with an architect, your Conceptual Facility Plans act as a template or point of departure for further refinement and development in the schematic design phase of the funded project. You can save money by providing these conceptual plans to your design professional and progress quickly to design development instead of starting

Tools

Facility Development Timeline

This sample facility development timeline represents the recommended sequence of steps for a facility development initiative. We recommended

e order and timing of events.

more

Venue Tours

This second tool is an opportunity to see and read venue descriptions and take a tour of a typical YMCA facility. This gives you a place to start thinking about what you might need in your facility.

more

Space Budget & Probable Cost Analysis

Quantity encourage of the second methods initiative in both size and cost to help determine an overall funding goal or preliminary project budget. Receive a printable and eMailable report.

Conceptual Facility Plans

After assembling your Space Budget & Probable Cost Analysis you receive a conceptual site plan and conceptual floor plan for the program you outlined.

more



Venue Tours

Space Budget & Sample Plans

PROJECT DEVELOPMENT

PROJECT FUNDRAISING & FINANCING

OPERATIONAL START-UP

PROJECT STEWARDSHIP

PROPERTY DEVELOPMENT HOME

NEWSLETTER - THE PIPELINE

DISCUSSION BOARD

BACK TO YMCA-EXCHANGE





Online Planning Tools

Introduction

YMCA FACILITY DEVELOPMENT



YMCA FACILITY DEVELOPMENT TOOLS

The Property Development department has created these tools to help you understand the scope of the YMCA facility you are planning for your community. If this is your first time visiting this area, we strongly recommend that you complete all 3 tools so you receive a more complete understanding of the facility development process. But, before you can successfully complete all 3 tools, there are several preparation steps you should have already completed. View the Sample Facility Development Time to see where you currently stand in the process.

CONCEPTUAL FACILITY PACKAGE

Use these tools to create your own conceptual facility design package. Invaluable in the initial phases of the capital development process, conceptual facility package combines key planning data and materials, including conceptual floor plans and architectural images, itemize building programs and detailed project cost projections. While incorporating the latest, general YMCA design concepts, each conceptual package is customized to reflect the particular program and member service needs a specific YMCA.

Moving forward from here, your new Space Budget & Probable Cost Analysis and Conceptual Facility Plans wil help you determine your new YMCA development's site an facility space needs and capital campaign goals. And, the will serve as tools in promoting the development initiative perhaps with the community at large and potential financia supporters.

After the fund raising campaign is complete and you are ready to begin preparing the construction documents with an architect, your Conceptual Facility Plans act as a template or point of departure for further refinement and development in the schematic design phase of the funded project. You can save money by providing these conceptual plans to your design professional and progress quickly to design development instead of starting

Tools

Facility Development Timeline

This sample facility development timeline represents the recommended sequence of steps for a facility development initiative. We recommend that you start your exploration here and begin understanding the order and timing of events.



2 Venue Tours

This second tool is an opportunity to see and read venue descriptions and take a tour of a typical VMCA facility. This gives you a place to start thinking about what you might need in

more


3 Space Budget & Probable Cost Analysis

Quantify the scope of your intended initiative in both size and cost to help determine an overall funding goal or preliminary project budget. Receive a printable and eMailable report.

Conceptual Facility Plans

After assembling your Space Budget & Probable Cost Analysis you receive a conceptual site plan and conceptual floor plan for the program you outlined.

more



Space Budget & Probable Cost Calculator

PROGRESS IN

DEMOGRAPHICS AND MEMBERSHIP

The best practice for sizing a YMCA facility starts with the number of members your branch will serve. And, the size of your membership is dependent upon the size of your facility's service area. Provide the demographic information requested below about the YMCA's prospective service area and the next calculator screen will estimate the adult membership size typically found in similar communities throughout the United States.

Households How many households comprise this branch's service area?	98730
Median Household Income What is the median household income in this branch's service area?	\$ 63732
Youth Population (ages 17 and younger) How large is the youth population within this branch's service area?	25076
Adult Population (ages 18 to 64) How large is the adult population within this branch's service area?	139490
Senior Population (ages 65 and older) How large is the senior population within this branch's service area?	17543

For immediate assistance finding demographic information based upon recent census data, you can visit the website linked below (this subscription is paid by Y-USA):



Facility Conculting
VMCA of the USA
Printable Version

Simple Pro Forma

Based upon a 37,109 sf facility with adult membership capacity of 2,640.

Income			
Percentage of Membership Capacity Attained	75 %	100 %	110 %
Facility Adult Member Capacity	2,640	2,640	2,640
Adult Membership Attained	1,980	2,640	2,904
Average Annual Adult Member Rate	\$495	\$495	\$495
Total Membership Revenue	\$980,100	\$1,306,800	\$1,437,480
Expense			
Direct Expense to Support Members (program costs)	\$490,050	\$653,400	\$718,740
Direct Expense of Occupancy (maint, cust., & util.) *	\$288,764	\$288,764	\$288,764
Administrative Expense (staff & other overhead)	\$196,020	\$261,360	\$287,496
Total Expense	\$974,834	\$1,203,524	\$1,295,000
OPERATING SURPLUS (thortage)	\$5,266	\$103,276	\$142,480
Maximum available to allocate for Debt Service	\$2,106	\$41,310	\$56,992

Loss Calculator: Click Here to calculate a Maximum Loan Amount based upon annual payment amount, interest rate and term of loan. MS Excel is required to open the spreadsheet.

* The projected costs represented in this analysis reflect a local cost of operations based upon the zip code you provided.

Demographics and Membership

Projected Memberships Unit Potential

BACK

Applying national average penetration rates to the demographics above, the calculator projects that YMCAs in similar communities might attract 890 to 2,370 membership units, with 1,680 as the median number.

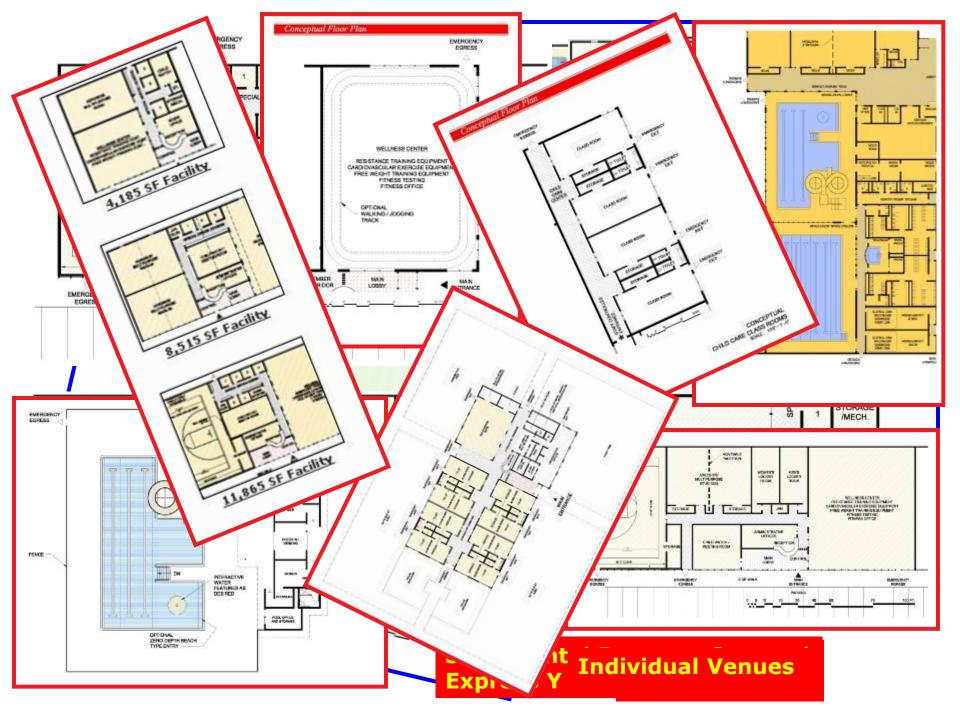
This YMCA space budget can accommodate approximately 2,640 adult members.

Adult Membership Capacity

Population	182,109
Households	98,730
Median Household Income	63,732

Membership Types	# of Adults	% of All Memberships	Monthly Fee	
Youth & Teen	0	15	\$27.50	
Family/Household	2	60	\$\$2.50	
Adult	1	15	\$55.00	
Senior	1	10	\$41.00	

22



ORGANIZATIONAL CHART & CHART OF WORKS

Community Center Exploratory Committee

Community Needs Assessment Subcommittee

* Review past needs assessments *Summarize current data

 * Make recommendations for additional data gathering (if required)
 * Identify additional resources

Collaboration & Community Models Subcommittee

* Review other community models

* Make recommendations regarding best practices

* Make recommendations on relevant design based on the work of the CNAS

Feasibility & Capacity Subcommittee

* Review and summarize community philanthropy to date

*Assess feasibility for giving

* Develop a list of (50 to 75) key stakeholders

* Make recommendations and develop a guide of next steps for capacity building and capital development

EXPLORATORY COMMITTEE TIMELINE

- April 10, 2012 Community Center Exploratory Committee
- May Subcommittee Meetings (Community Needs Assessment, Collaboration and Community Models, and Feasibility and Capacity)
- June 12, 2012 (Time TBA)- Community Center Exploratory Committee
- June-August Subcommittee Meetings (Community Needs Assessment, Collaboration and Community Models, and Feasibility and Capacity)
- September Community Center Exploratory Committee
- October Community Town Hall Meeting
- October-November (Community Needs Assessment, Collaboration and Community Models, and Feasibility and Capacity)
- December Community Center Exploratory Committee
- January Board of Selectmen Presentation

COMMUNITY NEEDS ASSESSMENT SUB-COMMITTEE

Proposed Chair – Susanne Navas

Vice Chair – TBD

Charlie Rosa

Corina O'Dea

Dr. Frank Sippy

Neil Lustig

Reverend Walter Pitman

Janet Butkus

Frieda Denenmark

COLLABORATION AND COMMUNITY MODELS SUB-COMMITTEE

Proposed Chair – Ron Kalban

Vice Chair – TBD

Frieda Denenmark

Greg Fenn

Jim Tornatore

Rich Hunter

Reverend Walter Pitman

Charlie Rosa

Cynthia Serveta

FEASIBILITY AND CAPACITY SUB-COMMITTEE

- Proposed Chair Ed Edelson
- Vice Chair TBD
- Kathy Bower
- Jennifer O'Neill
- Kurt Mazurosky
- Trista DiDonato
- John Bucciarelli

NEXT STEPS (AGREEMENT ON MEETING SCHEDULE)

QUESTIONS, CLOSING & THANK YOU!!